IWS-164-GXWF



SPECIFICATION

Produc	Product: Green SMD LED (1608, 0.4t)						
Part No	Part No.: IWS-164-GXWF						
Custon	ner :						
Date :	2006. 01. 25	Ver. 1.0					
	Customer :						
	Checked By	Checked By	Checked By	Checked By	Approval		
	Manufacturer :	ITSWELL Co	., LTD				
	Proposed By	Checked By	Checked By	Checked By	Approval		
					APPROVED 200 1.25 Q.A		
Comment							



Suwon Company : 442-190, 802 Uman Industrial Comples, 300-5 Uman-dong, Paldal-gu, Gyeonggi-do, Korea Tel:+82-31-244-0002, FAX:+82+31-244-1806

Ochang Company:

363-880, 9-4Block, Ochang Scientific Industrial Complex, Ochang, Cheongwon, Chungbuk, Korea

URL: www.itswell.com, TEL: int) 82-43-218-1800, FAX.: int) 82-43-218-1805

IWS - 164-GXWF **PAGE: 1/10** Version of 1.0

IWS-164-GXWF



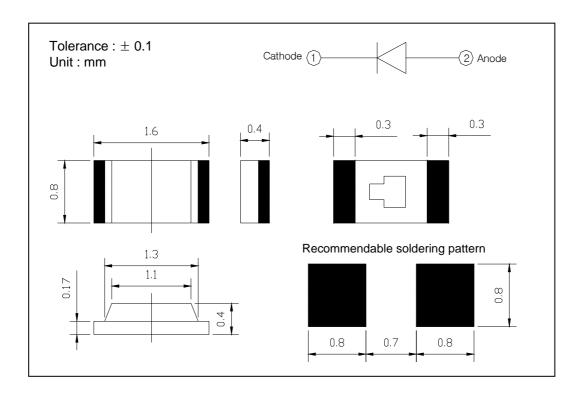
1. Features

- High Luminous Intensity : Long operation life
- Low Current Application : Low power consumption
- Excellent Uniformity on Color, Intensity and Forward Current
- 100% Probing Test

2. Applications

- Telecommunication : Indicator and backlighting in telephone
- Flat Key Pad backlight for Mobile, switch and symbol
- Indoor sign boards
- General Use

3. Outline Drawing and Dimension



IWS – 164-GXWF Version of 1. 0 PAGE: 2 / 10

IWS-164-GXWF



4. Absolute Maximum Ratings

Items	Symbols	Ratings	Unit
Operation Forward Current	I _F	20	mA
Peak Pulsed Forward Current*1	I _{PF}	60	mA
Power Dissipation	P_{D}	64	mW
Reverse Voltage	V _R	5	V
Operating Temperature Range	T _{op}	-30 ~ +85	°C
Storage Temperature Range	T _S	-40 ~ +100	°C
Soldering Temperature	T _{SOL}	260±5	°C

^{*1} Duty ratio = 1/10, Pulse width = 0.1ms

5. Electrical & Optical Characteristics (Ta: 25℃)

Parameter	Symbol	Conditions	Min.	Тур.	Max.	Unit.
Forward Voltage	V _F	I _F = 5 mA	2.8	2.9	3.2	V
Reverse Current	I _R	V _R = 5 V	-	-	10	uA
Luminous Intensity*2	I _V	I _F = 5 mA	40	-	170	mcd
Dominant Wavelength*3	W _D	I _F = 5 mA	520	-	535	nm
View Angle*4	2⊝1/2	I _F = 5 mA	-	130	-	0

^{• 2} Luminous Intensity is tested by a tester calibrated by CAS 140B(CIE LED_B) and has an accuracy of 10%

5.1 Luminous Intensity Rank

	<u> </u>
Rank Luminous Intensity (mcd)	
G	40 - 80
Н	80 - 110
I	110 - 140
J	140 - 170

5.2 Dominant Wavelength Rank

<u>_</u>			
Rank	Dominant wavelength (nm)		
А	520 - 525		
В	525 - 530		
С	530 - 535		

5.3 Forward Voltage Rank

Rank	Forward Voltage (V)	
а	2.8 - 2.9	
b	2.9 - 3.0	
С	3.0 - 3.1	
d	3.1 - 3.2	

IWS – 164-GXWF

 $[\]bullet$ 3 Dominant wavelength has an accuracy of $\pm 1 \text{nm}.$

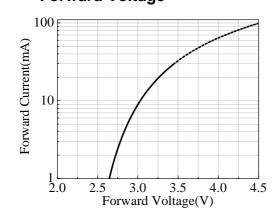
^{• 4} Viewing angle is the angle until 50% of brightness measured from the front part of LED.

IWS-164-GXWF

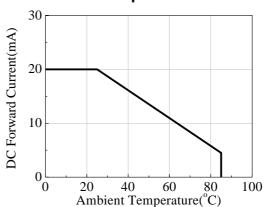


6. Typical Characteristic Curve

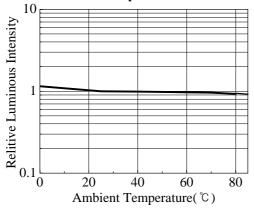
Forward Current vs. Forward Voltage



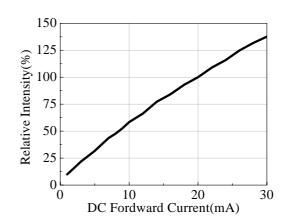
Forward Current vs. Ambient Temperature



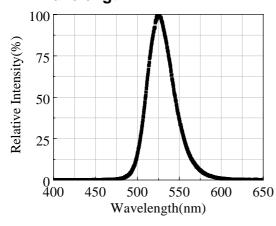
Relative Luminous Intensity vs. Ambient Temperature



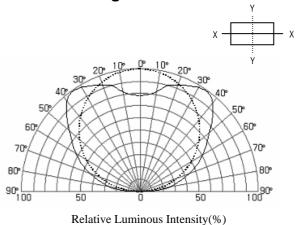
Luminous Intensity vs. Forward Current



Relative Luminous Intensity vs. Wavelength



Radiation Diagram



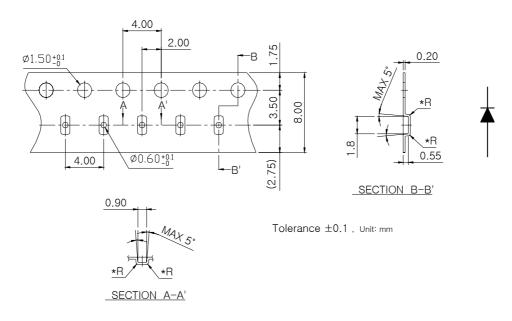
IWS – 164-GXWF Version of 1. 0 PAGE : 4 / 10

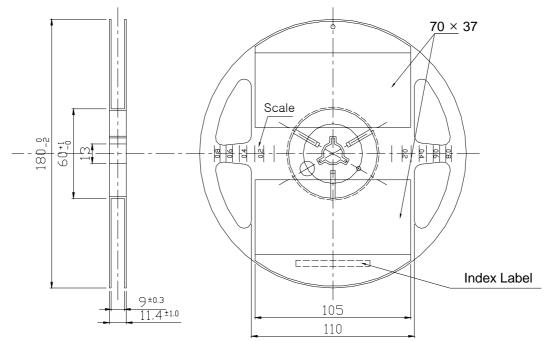
IWS-164-GXWF



Unit: mm

7. Dimension of Tape / Reel





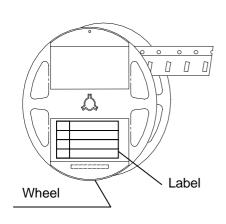
- (1) Quantity: Product are packed in one taping reel of max. 4,000 pcs.
- (2) Cumulative Tolerance : Cumulative Tolerance/10 pitches to be ± 0.2 mm
- (3) Adhesion Strength of Cover Tape: Adhesion strength to be 0.1-0.7N when the cover tape is turned off from the carrier tape at 10°C angle to be the carrier tape.
- (4) Packaging : P/N, Manufacturing data Code No. and quantity to be indicated on a damp proof Package.

IWS – 164-GXWF	Version of 1. 0	PAGE: 5 / 10
----------------	-----------------	--------------

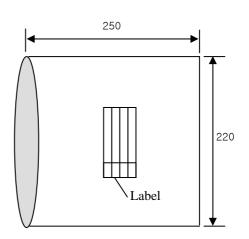
IWS-164-GXWF



8. Packing Dimension



Bake: 60°C, 4hrs



Diameter : 180 mm Width : 12 mm

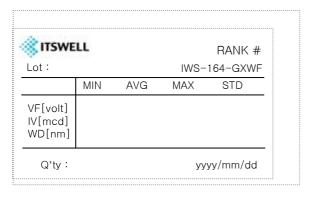
1608 \Rightarrow 4,000 pcs/Reel

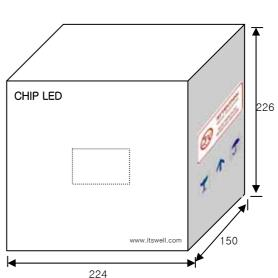
Shield Bag(Polyester/Al/LDPE)
1 Reel/Bag (T = 0.1 mm) with Silica gel



Al Pack & Reel Label, Box Label

 (70×37)





Maximum 10 Bags / 1 Inner Box 1608 ⇒ 40,000 pcs / 1 Inner Box

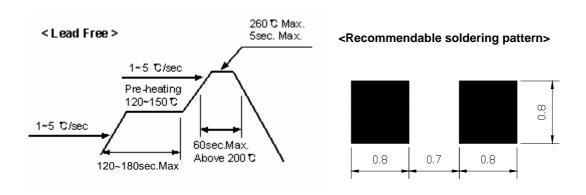
IWS-164-GXWF



9. Precaution in use

9.1 Soldering Conditions

- When soldering SMD LED, Heat may affect the electrical and optical characteristics of the LEDs.
- In soldering, do not stress the lead frame and the resin part under the high temperature.
- The epoxy part should be protected from mechanical stress or vibration until the SMD LEDs return to room temperature after soldering.
- Preliminary heating to be at 150 max. for 180 Seconds max.
- Soldering heat to be at 260 max. for 5 sec. Max.
- For manual Soldering is Not more than 3 sec @MAX 350 , under soldering iron



9.2 Storage

Use with 7days after opening packing. Store in 10 to 30 SMD LED lead frames are plated silver. The silver surface may be affected by environment which contain corrosive gases and so on. Please avoid condition which may cause the SMD LED to corroded, tarnish or discolor.

9.3 Static Electricity

- Static electricity or surge voltage damages the SMD LEDs. It is recommended that a wrist band or an anti-electrostatic glove be used when handling the LEDs.
- A tip soldering iron is requested to be grounded. An ionizer should also be installed where risk of static.
- All devices, equipment and machinery must be properly grounded (via 1M). It is recommended that measures be taken against surge voltage to the equipment that mounts the SMD LEDs.

9.4 Cleaning

- Isopropyl Alcohol or Ethylene Alcohol is recommended in 5 minutes at room temperature.

 Don't use unspecified chemical may cause crack or haze on the surface of the epoxy resin.
- Before cleaning, a pre-test should be done to confirm whether any damage to the SMD LED will occur.
- Freon solvents should not be used to clean the LEDs because of worldwide regulations.

IWS – 164-GXWF	Version of 1. 0	PAGE: 7 / 10
----------------	-----------------	--------------

IWS-164-GXWF



10. Reliability

10.1 Reliability Test Item

Test Items	Test Conditions	Notes
High Temperature Storage	85 ℃, 500 hr.	0/32
Low Temperature Storage	-30 ℃, 500 hr.	0/32
Temp. Humidity Storage	50 ℃, 95% RH, 500 hr.	0/32
Steady State Operating life	25 ℃, 5 mA, 500 hr.	0/32
High Temperature Operating Life	85 ℃, 5 mA, 500 hr.	0/32
Low Temperature Operating Life	-30 ℃ , 5 mA, 500 hr.	0/32
Steady State Operating life Of High Humidity Heat	50 ℃, 95 % RH, 5 mA 500 hr.	0/32
Temperature Cycle	-30 °C (30min) → 25 °C (5min.) →85(30min.) 25 °C (5min.) → 100 cycle	0/22
ESD	HBM,100pF,1.5kohm,3times(Contact Mod Forward Min 2kV, Reverse Min 200V)	0/22
Pressure Cooker Test	121 ℃, 2 atm., 99.6 % RH, 48 hr.	0/22

10.2 Criteria for Judging the Damage

Items	Test Conditions	Criteria for judgment
Luminous Intensity (I _V)	I _F = 5 mA	More than > 50% of S
Forward Voltage (V _F)	I _F = 5 mA	Less than 120% of U
Reverse Current (I _R)	V _R = 5 V	Less than 10#A


^{*} U means the upper limit of specified characteristics, S means initial value.

IWS – 164-GXWF	Version of 1. 0	PAGE: 8 / 10

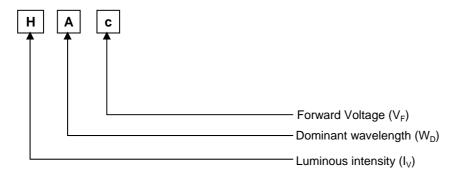
IWS-164-GXWF



11. Part Name Description



12. Rank Description



13. ATTENTION: Electric Static Discharge (ESD) Protection





The symbol shown on the page herein to introduce 'Electro-Optical Characteristics'. ESD protection for GaP and AlGaAs is based chips is still Necessary even though they are safe in low static-electric discharge. Material in AlInGaP, GaP, or/and InGaN based chips are STATIC SENSITIVE devices. ESD protection has to considered and taken in the initial design stage. If manual work/process is needed, please ensure the device is well protective From ESD during all the process.

LED's ESD Level is 'Class 1' and The range of Forward Voltage is 1V ~ 1999V.

After opening the package, the LED's should be kept at 30 , 70%RH or less.

The LEDs must be dip soldered within seven days(168 hours) after opening the moisture-proof packing. It is better not to use different rank LEDs.

If use mixed rank, could not attain your object for highest quality of products.

IWS – 164-GXWF	Version of 1. 0	PAGE: 9/10

IWS-164-GXWF



Spec. Review History

Review Ver.	Date	Correction List	Etc.
Ver 1.0	2006. 1.25	Establish	

IWS – 164-GXWF	Version of 1. 0	PAGE: 10 / 10
----------------	-----------------	---------------